
## vivero



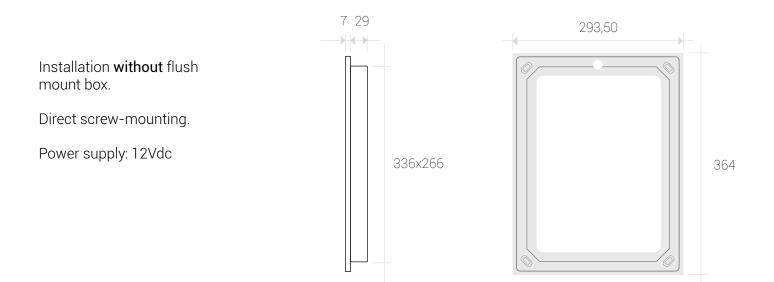
Mounting options Installation and cutting measurements Technical data



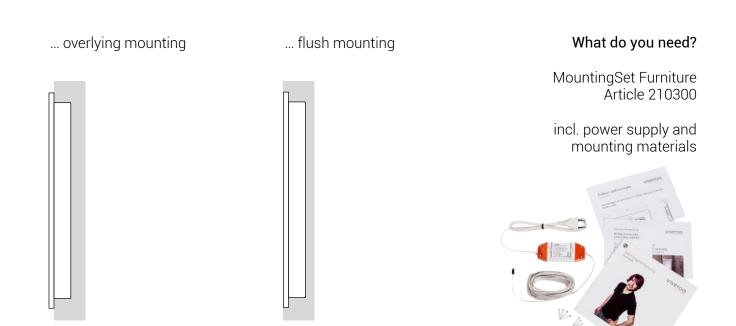
# vivero

### Install square in ... 1. Furniture

For installation in furniture, cabinets, wooden materials displays etc., in mm



Mounting options ...





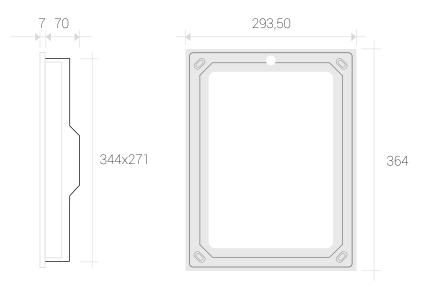
## Install square in ... 2. Walls

Installation in drywall, stone or solid wall, in mm

Installation with flush mount box.

Attach square to flush mount box.

Power supply: 110-230Vac



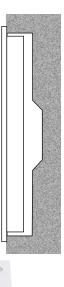
Mounting options ...

... overlying mounting

### What do you need?

MountingSet Inwall Article 220200

incl. flush mount box, power supply and mounting material

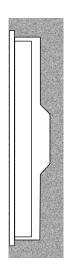


... perfect "flush to the wall" installation

### What do you need?

MountingSet Inwall ZERO Article 220221

Incl. MountingSet Inwall incl. flush mount frame and reinforcing grid





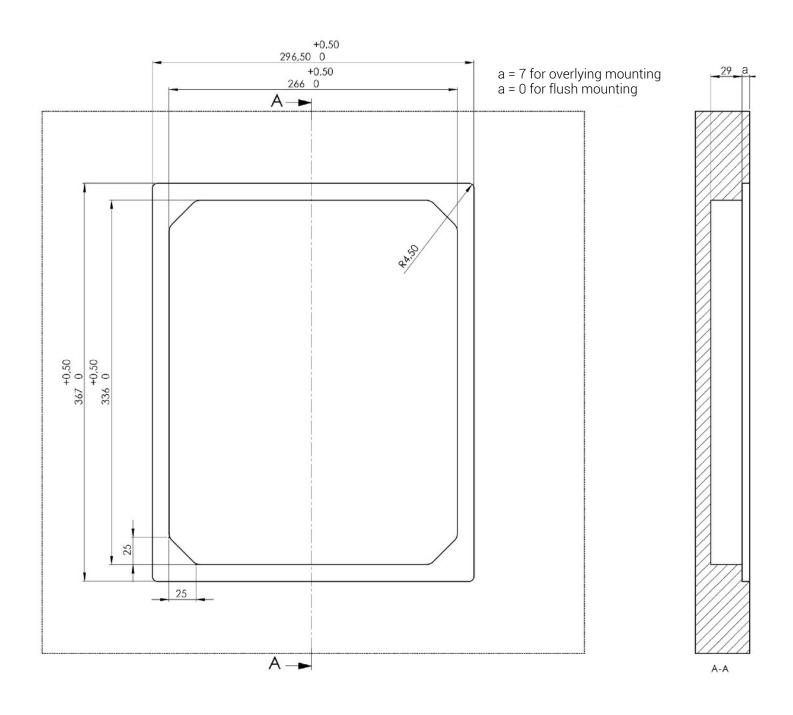






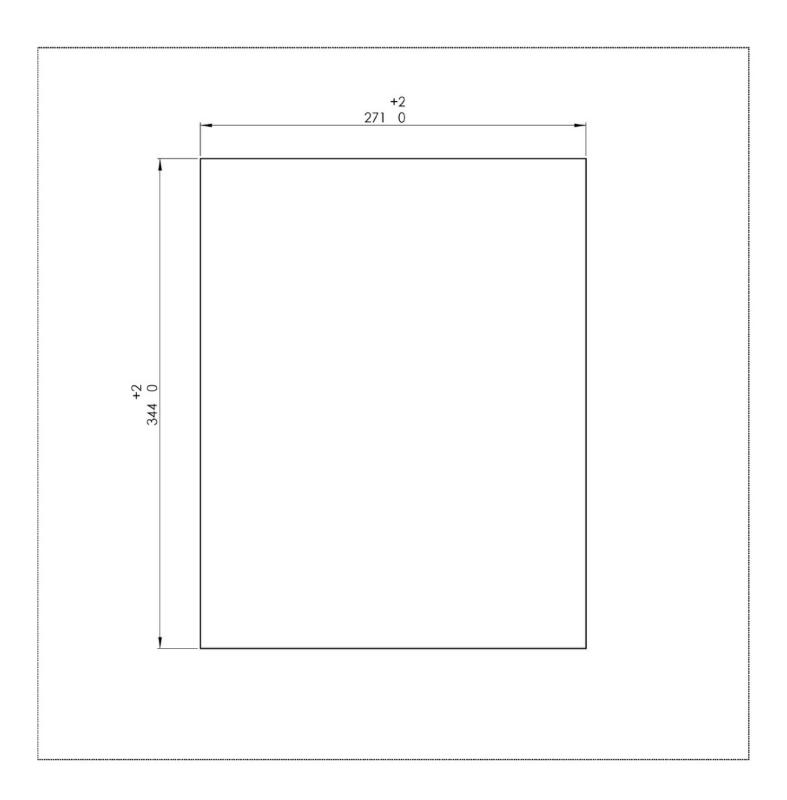
# vivero

Cutting measurements: Furniture For installation in furniture, cabinets, wooden materials displays etc., in mm



# viveroo

### Cutting measurements: Walls For installation in drywall, stone or solid wall, in mm



## Technical data



### square

Product contents	- User manual square - square	
	Please note! External cable, power supply and mounting screws are included in square MountingSet.	
Compatibility	Electrical operation of square is permitted only in connection with square Mounting Set and power supply and cable included in the Mounting Set. Operation of square without a Mounting Set will lead to immediate loss of guarantee and warranty.	
Weight	3,8 kg	
Electrical connections	Low voltage: 10-18 Vdc Power consumption: 15 Watt	
Disconnect from power supply	The square can be disconnected from the main voltage through the ground wire of the room.	
CE & Co.	All squares have CE certification. square is quality "Made in Germany". We use only high-quality parts and components produced by market leaders. square customers are proud of their iPad Garage.	
	*) Technical changes and mistakes are excepted.	
MountingSet Furniture		

Product contents	<ul> <li>Cutting measurements for installation in furniture</li> <li>Power supply (IN 200-240 Vac, 50 Hz, OUT 12 Vdc) especially for furniture installation, incl. separate instruction manual</li> <li>5m connection cable (to connect power supply and square)</li> <li>1m power supply cable (to connect power supply and wall socket)</li> <li>Spax-S back panel screws: 4 pieces 3x25 and 4 pieces 3,5x25</li> </ul>
Electrical connections	Voltage: 200-240 Vac, 50 Hz Power consumption: 15 Watt Please note the operating instructions of the power supply.

### MountingSet Inwall / MountingSet Inwall ZERO

Product contents	<ul> <li>Installation guide Inwall</li> <li>square flush mounting box</li> <li>Power supply (IN 100-240 Vac, 50 - 60 Hz, OUT 12 Vdc) with pre-installed square power cable (including usage guidelines and installation guide)</li> <li>Fastening screw packet (for attaching square) with various length screws (see "Installation" section)</li> <li>For MountingSystem ZERO: Installation guide, flush mount frame with reinforcing grid</li> </ul>
Electrical connections	Voltage: 230 Vac, 50-60 Hz Power consumption: 18 Watt Please note the operating instructions of the power supply.